ANZ-Roy Morgan Australian Consumer Confidence Media Release

19 July 2022



This is not personal advice nor financial advice about any product or service. It does not take into account your financial situation or goals. Please refer to the Important Notice

Contributors

David Plank

Head of Australian Economics
+61 2 8037 0029

David.Plank@anz.com

Bansi Madhavani Senior Economist Bansi.Madhavani@anz.com

Contact research@anz.com

Twitter @ANZ_Research @davidplank12

Series available at **Bloomberg**AU: ALLX AUANZ <GO>
NZ: ALLX NZANZ <GO>

Previous reports available to subscribers on ANZ Research

* From 3 January 2022, the interviews for the consumer confidence survey have taken place Monday to Sunday. Previously they were done at the weekend (Saturday and Sunday).

Marginal recovery

- Consumer confidence improved marginally, gaining 0.2% last week. This is
 the first improvement since the last week of June. Among the mainland
 states, South Australia, New South Wales and Queensland led the rise,
 while confidence declined in Victoria and Western Australia.
- 'Weekly inflation expectations' softened 0.2ppt to 5.8%, its lowest since mid-June.
- The subindex level performance was mixed. 'Economic conditions next year' strengthened 4%, while 'Economic conditions in the next five years' recovered 3.3%.
- 'Current financial conditions' declined 2.0%, marking ten straight weeks of falls. 'Future financial conditions' edged up 0.1%.
- 'Time to buy a major household item' weakened for the third consecutive week, down 4%.

ANZ-Roy Morgan Consumer Confidence and inflation expectations

Last week (11–17 July)	Weekly change, %	Four-week average	Monthly average since 1990	Inflation expectations (four-week ma)
81.8	0.2%	83.0	112.2	5.9%

The weekly ANZ-Roy Morgan Australian Consumer Confidence Rating is based on 1,480 interviews conducted online and over the telephone during the week to Sunday*. Not seasonally adjusted. Further data history on page 6.

ANZ Head of Australian Economics, David Plank, commented:

Consumer confidence steadied as concerns about the economic outlook ebbed, likely driven by the strong labour market print last week. High inflation and rising interest rates are feeding into households' weak assessment of their financial conditions. That is yet to show up in spending behaviour, however. Inflation expectations dropped to a one month low, with global fuel prices moderating. Australia's wholesale petrol prices declined last week fuelling hopes that retail prices will moderate. This will likely be good news for sentiment if it occurs.

Consumer confidence improved marginally by 0.2%

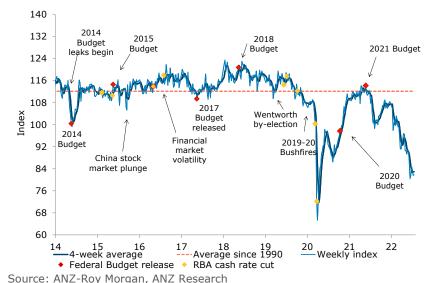




Figure 1. 'Weekly inflation expectations' softened to 5.8%

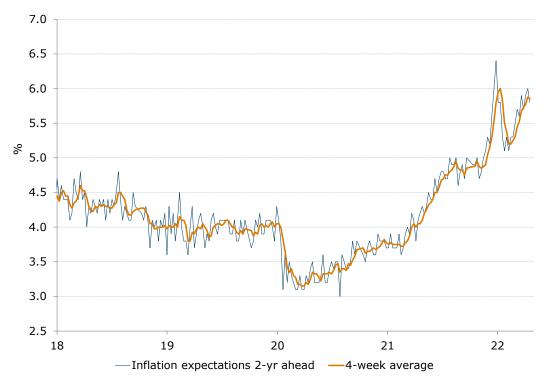
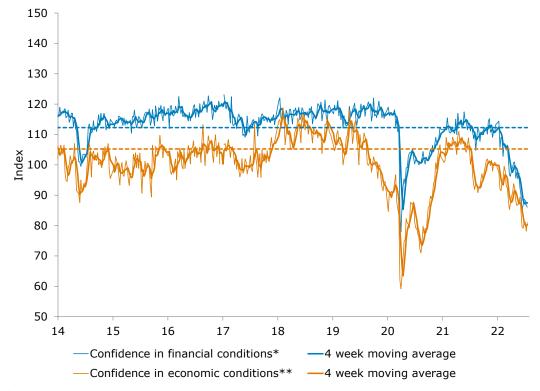


Figure 2. Confidence in financial conditions fell, while economic conditions improved



Source: ANZ-Roy Morgan

Note: *Financial conditions index is an average of 'financial situation compared to a year ago' and 'financial situation next year' sub-indices. **Economic conditions index is an average of 'economic conditions in 12 months' and 'economic conditions in five years' sub-indices.



Figure 3. 'Current financial conditions' declined 2%



Figure 4. 'Future financial conditions' edged up 0.1%

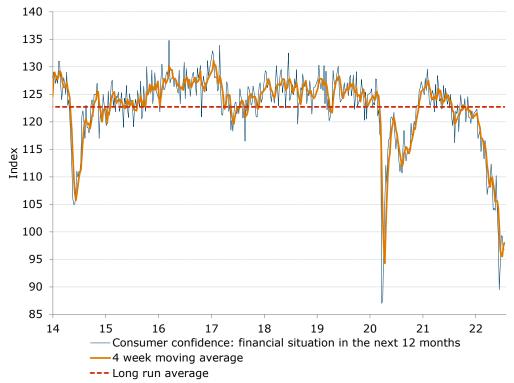




Figure 5. 'Current economic conditions' strengthened 4%

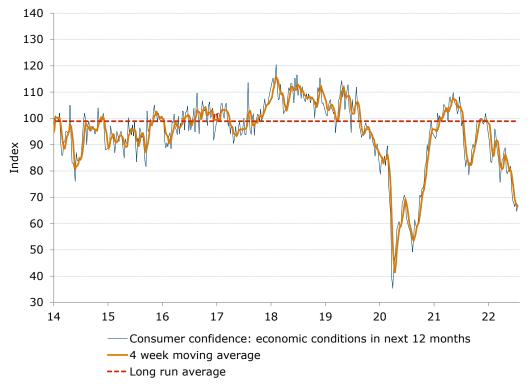


Figure 6. 'Future economic conditions' recovered 3.3%

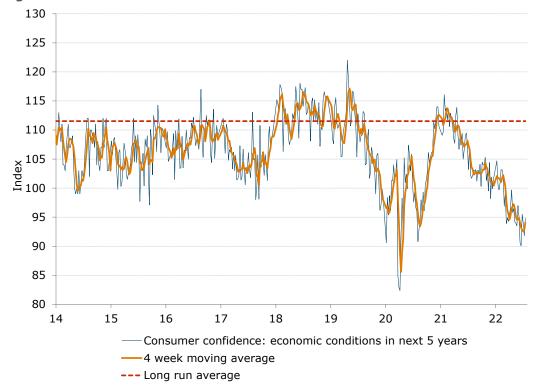




Figure 7. 'Time to buy a major household item' worsened by 4%

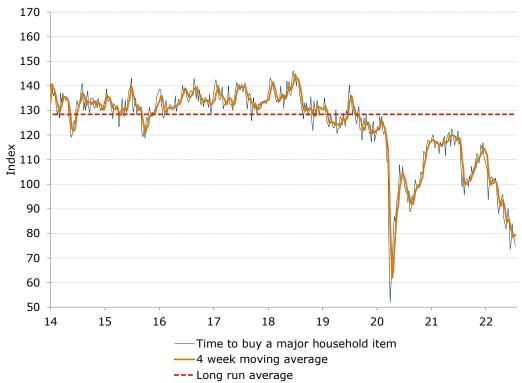




Table 1. ANZ-Roy Morgan Australian Consumer Confidence

	Headline index Subindices Inflation expectation							
	Last week	4-week moving average	1. Financial situation compared to a year ago	2. Financial situation next year	3. Economic conditions next year	4. Economic conditions next 5 years	5. Time to buy a major household item	6. Inflation expectations 2-yea ahead (%)
g since	445		100	124	400	440	122	
2001	115	-	102	124	103	113	132	-
10 avg	124	-	101	127	124	130	139	5.7
11 avg	114 113	-	97 99	117 118	101 97	116 113	140 138	6.0 5.8
)12 avg)13 avg	113	-	104	128	106	118	139	5.0
)14 avg	111	-	104	121	94	106	132	4.9
)15 avg	112	_	107	124	94	106	131	4.4
16 avg	115	-	109	127	99	108	134	4.1
)17 avg	114	-	105	124	100	105	135	4.4
18 avg	119	-	108	126	109	113	135	4.4
19 avg	114	-	109	126	101	109	126	4.0
20 avg	96	-	92	117	69	100	102	3.5
21 avg	108	-	101	123	98	106	113	4.2
-Jul-21	107.8	110.9	99.9	122.5	97.2	103.2	116.2	3.8
-Jul-21	110.0	110.6	100.3	125.0	98.9	107.0	118.5	4.1
3-Jul-21	104.3	108.6	101.5	120.8	91.1	102.2	106.0	4.2
5-Jul-21	100.7 101.8	105.7 104.2	98.0 99.0	119.3 122.0	85.6 81.6	101.7 102.2	99.0 104.2	4.3 4.2
Aug-21 Aug-21	98.6	104.2	99.0 93.4	122.0	81.5	102.2	95.6	4.2
-Aug-21	101.1	100.6	96.1	121.9	84.3	102.9	100.4	4.5
-Aug-21	101.6	100.8	102.8	121.5	78.5	103.2	102.0	4.4
-Aug-21	101.8	100.8	99.5	123.1	83.2	101.2	102.2	4.4
Sep-21	100.0	101.1	97.2	118.2	82.6	103.1	98.9	4.7
-Sep-21	103.1	101.6	99.1	122.6	88.2	102.5	103.1	4.5
-Sep-21	103.3	102.1	96.1	124.9	90.1	104.1	101.5	4.7
-Sep-21	103.7	102.5	99.9	122.5	88.9	100.3	107.2	4.8
Oct-21	104.6	103.7	102.1	122.1	90.8	104.5	103.8	4.8
-0ct-21	105.6	104.3	100.6	122.5	94.6	104.0	106.5	4.7
-0ct-21	107.0	105.2	100.5	124.2	98.9	104.0	107.1	4.7
-0ct-21	106.8	106.0	100.3	120.0	98.6	105.3	109.7	5.0
-Oct-21	108.4	107.0	106.8	122.1	99.4	101.3	112.3	4.9
Nov-21 -Nov-21	109.0 106.0	107.8 107.6	105.8 100.8	124.6 120.8	99.7 100.1	102.8 99.5	112.4 108.6	4.9 5.0
-Nov-21 -Nov-21	100.0	107.6	100.8	120.8	98.4	99.5 104.4	110.9	5.0 4.6
-Nov-21	107.4	107.7	98.5	119.7	97.8	98.2	116.0	4.8
Dec-21	107.5	106.7	100.6	122.0	98.8	101.9	114.3	4.9
-Dec-21	108.0	107.2	100.8	120.5	101.8	99.9	116.8	4.7
-Dec-21	108.4	107.5	105.0	121.5	99.1	101.8	111.3	5.0
Jan-22	106.0	107.5	106.5	122.3	90.5	104.7	105.8	4.9
-Jan-22	97.9	105.1	94.5	117.0	83.6	100.6	93.7	4.9
-Jan-22	100.1	103.1	100.5	117.7	83.2	99.7	99.6	5.0
-Jan-22	101.8	101.5	98.7	118.7	88.1	100.8	102.3	4.7
Feb-22	99.9	99.9	91.0	114.6	87.8	103.2	103.0	4.8
-Feb-22	103.2	101.3	97.0	117.0	96.0	103.1	102.8	5.0
-Feb-22	101.8	101.7	97.2	116.2	93.6	102.0	100.1	5.1
-Feb-22	99.2 100.1	101.0 101.1	96.4 96.5	113.3 116.6	88.9 86.1	96.9 99.0	100.5 102.5	5.3 5.2
Mar-22 -Mar-22	95.8	99.2	96.5 91.5	111.9	86.1 82.7	99.0 93.9	99.0	5.2 5.6
-Mar-22 -Mar-22	91.2	96.6	86.6	106.8	75.7	94.9	92.2	6.0
-Mar-22	91.1	94.6	84.4	108.1	80.3	94.3	88.2	6.4
Apr-22	93.4	92.9	88.0	108.3	84.1	95.2	91.2	5.8
-Apr-22	94.6	92.6	89.0	109.4	84.7	96.9	92.7	5.8
-Apr-22	96.8	94.0	89.3	112.3	87.9	99.7	94.9	5.3
-Apr-22	96.5	95.3	92.1	109.8	88.8	95.8	95.9	5.1
May-22	90.7	94.7	87.3	104.0	79.6	96.5	86.0	5.3
May-22	90.5	93.6	90.8	104.3	79.0	94.2	84.1	5.1
-May-22	89.3	91.8	86.8	103.9	80.2	94.0	81.8	5.3
-May-22	90.8	90.3	84.4	110.2	80.6	93.5	85.5	5.3
-May-22	90.7	90.3	80.7	104.1	81.8	97.0	90.1	5.5
Jun-22	87.0	89.5	80.5	99.6	74.1	95.0	85.9	5.7
-Jun-22	80.4	87.2	79.7	89.5	68.8	90.6	73.5	5.6
-Jun-22	81.7	85.0	79.5	94.1	68.1	90.1	76.5	5.9
-Jun-22	84.7	83.5	78.2	99.3	66.4	95.5	84.0 70.5	5.7
-Jul-22	83.7 81.6	82.6 82.9	77.3 76.8	99.2 96.7	68.4 64.6	94.0 91.8	79.5 78.1	5.9 6.0
-Jul-22								

Important notice

[4 April 2019]

This publication is published by Australia and New Zealand Banking Group Limited ABN 11 005 357 522 ("ANZBGL") in Australia. This publication is intended as thought-leadership material. It is not published with the intention of providing any direct or indirect recommendations relating to any financial product, asset class or trading strategy.

The information in this publication is not intended to influence any person to make a decision in relation to a financial product or class of financial products. It is general in nature and does not take account of the circumstances of any individual or class of individuals. Nothing in this publication constitutes a recommendation, solicitation or offer by ANZBGL or its branches or subsidiaries (collectively "ANZ") to you to acquire a product or service, or an offer by ANZ to provide you with other products or services. All information contained in this publication is based on information available at the time of publication. While this publication has been prepared in good faith, no representation, warranty, assurance or undertaking is or will be made, and no responsibility or liability is or will be accepted by ANZ in relation to the accuracy or completeness of this publication or the use of information contained in this publication. ANZ does not provide any financial, investment, legal or taxation advice in connection with this publication.